TROPICAL

CALL US

905.672.8000 (CDN)


855.344.4500 (US)

TropicalForestProducts.com

Line Card



EXOTIC WOOD



RANDOM WIDTH/RANDOM LENGTH

African Mahogany / Afromosia / Angelim / Aniegre / Blood Wood / Bubinga / Caribbean Walnut / Cumaru Garapa / Ipe / Iroko / Jatoba / Keruing / Lace Wood / Makore / Padauk / Purpleheart / Red Grandis / Santos Mahogany / Sapele / Sipo / Spanish Cedar / Teak / Tigerwood / Wenge / Yellow Heart / Zebra Wood

SURFACE OPTIONS: Rough-sawn / Skip Dressed / Ripped

DOMESTIC HARDWOODS



RANDOM WIDTH/RANDOM LENGTH

Alder / Basswood / Beech / Birch / Birdseye Maple / Butternut / Cherry / Hard Maple Hickory / Poplar / Red Oak / Soft Maple / Walnut / White Ash / White Oak

SURFACE OPTIONS: Rough-sawn / Skip Dressed / Ripped


SOFTWOODS



RANDOM WIDTH/RANDOM LENGTH


Aromatic Cedar / Douglas Fir (Flat Cut & Vertical Grain) Western Red Cedar (Flat Cut & Vertical Grain) / White Pine

SURFACE OPTIONS: Rough-sawn / Skip Dressed / Ripped










DECKING & CLADDING







FEQ (First Export Quality) Mixed Grain

KILN-DRIED DIMENSIONS AND PROFILES:

S4SE4E: $1" \times 4"$, $1" \times 6"$, $1" \times 8"$, $1" \times 12"$, $5/4" \times 4"$, $5/4" \times 6"$, $5/4" \times 8"$ **Grooved Decking for Hidden Fasteners:** $1" \times 4"$, $1" \times 6"$, $5/4" \times 4"$, $5/4" \times 6"$

Shiplap: 5/4" × 4", 5/4" × 6"

Rainscreen: 1" x 4", 1" x 6", 1" x 8"

T&G Center Match: 1" x 4", 1" x 6", 5/4" x 4", 5/4" x 6"

AIR-DRIED DIMENSIONS AND PROFILES:

5/4" x 4", 5/4" x 6", 2" x 2", 2" x 4", 2" x 6", 2" x 8", 2" x 10", 2" x 12", 3" x 4", 3" x 6", 3" x 8", 3" x 10", 3" x 12", 4" x 4", 4" x 6", 4" x 8", 4" x 10", 4" x 12", 6" x 6"

BULLETWOOD

FEQ (First Export Quality) Mixed Grain

KILN-DRIED DIMENSIONS AND PROFILES:

S4SE4E: 1" x 4", 1" x 6", 5/4" x 4", 5/4" x 6"

Grooved Decking for Hidden Fasteners: 1" x 4", 1" x 6", 5/4" x 4", 5/4" x 6"

Shiplap: 5/4" x 4", 5/4" x 6"
Rainscreen: 1" x 4", 1" x 6"

T&G Center Match: 1" x 4", 1" x 6", 5/4" x 4", 5/4" x 6"

CUMARU

FEQ (First Export Quality) Mixed Grain

KILN-DRIED DIMENSIONS AND PROFILES:

S4SE4E: 1" x 4", 1" x 6", 5/4" x 4, 5/4" x 6", 2" x 4", 2" x 6"

Grooved Decking for Hidden Fasteners: 1" x 4", 1" x 6", 5/4" x 4", 5/4" x 6"

Shiplap: 5/4" x 4", 5/4" x 6"

Rainscreen: 1" x 4", 1" x 6"

T&G Center Match: 1" x 4", 1" x 6", 5/4" x 4", 5/4" x 6"

AIR-DRIED DIMENSIONS AND PROFILES:

2" x 2", 2" x 4", 2" x 6", 2" x 8", 2" x 10", 2" x 12", 3" x 4", 3" x 6", 3" x 8", 3" x 10", 3" x 12", 4" x 4",

4" x 6", 4" x 8", 4" x 10", 4" x 12", 6" x 6"

GARAPA

FEQ (First Export Quality) Mixed Grain

KILN-DRIED DIMENSIONS AND PROFILES:

S4SE4E: 1" x 4", 1" x 6", 5/4" x 4", 5/4" x 6", 2" x 4", 2" x 6"

Grooved Decking for Hidden Fasteners: 1" x 4", 1" x 6", 5 /4" x 4", 5/4" x 6"

Shiplap: 5/4" x 4", 5/4" x 6"
Rainscreen: 1" x 4", 1"x 6"

T&G Center Match: 1" x 4", 1" x 6", 5/4" x 4", 5/4" x 6"



FEQ (First Export Quality) Mixed Grain

KILN-DRIED DIMENSIONS AND PROFILES:

S4SE4E: 1" × 6", 5/4" × 6"

Grooved Decking for Hidden Fasteners: 1" x 6", 5/4" x 6"

Rainscreen: 1" x 6"



FEQ (First Export Quality) Mixed Grain

KILN-DRIED DIMENSIONS AND PROFILES:

S4SE4E: 1" × 6", 5/4" × 6"

Grooved Decking for Hidden Fasteners: 1" x 6", 5/4" x 6"

Rainscreen: 1" x 6"

KEBONY

Kebony Decking and Accessories

PROFILE OPTIONS:

S4S, E4E, and Grooved for Hidden Fasteners: 5/4" x 6"

ACCESSORIES:

5/4" x 8", 2" x 2", 2" x 4", 2" x 6", 2" x 8"

LENGTHS:

6', 8', 10', 12', 14', 16'



ThermoWood™ Ash Decking with SEM (Structural End Match Technology)

PROFILE OPTIONS:

S4S, E4E and Grooved for Hidden Fasteners

ACCESSORIES:

2" x 4", 2" x 6"

LENGTHS:

Random Length: 6' to 15'







COMMERCIAL PRODUCTS





ELEVATE DECK TILE AND PEDESTAL SYSTEM



TILE OPTIONS:

Ipe: 24" x 24", 24" x 48", 24" x 72", 24" x 96" Unfinished **Itauba:** 24" x 24", 24" x 48", 24" x 72" Unfinished **Cumaru:** 24"x 24", 24" x 48", 24" x 72" Unfinished

Garapa: 24" x 24", 24" x 48", 24" x 72" Unfinished

PEDESTAL OPTIONS:

Star T Star B Combo: 3/8" to 1-1/4" Screw Jack Self-Leveling: 1-1/4" to 22"



Elevate Star Pedestal: 3/8" to 9/16"



PIN OR JOIST HEAD OPTIONS:

Elevate Screw Jack Self Leveling: 1-1/4" to 21-3/4"



PIN OR JOIST HEAD OPTIONS:

Elevate Screw Jack NM Series: 1-1/4" to 21-3/4"

PREFABRICATED DECK **AND DOCK PANELS**



SPECIES:


Ipe, Cumaru, Garapa

DIMENSIONS:

2' x 2', 2' x 4', 2' x 6'

Line Card 05

PREFABRICATED COMMERCIAL MARINA, DOCK, PIER, BOARDWALK PANELS



AVAILABLE SPECIES:

lpe

THICKNESS: 2"

stock dimensions: $6' \times 3'$, $6' \times 4'$, $6' \times 5'$, $6' \times 6'$, $6' \times 7'$

[CUSTOM OPTIONS AVAILABLE]

CUSTOM PERGOLA COMPONENTS



AVAILABLE SPECIES:

Stock Ipe, Special Order Cumaru, Garapa

POSTS: 4" x 4", 6" x 6", 8" x 8"

BEAMS: Up to 4" x 12"

STRINGERS: Up to 2" x 12"

COMMERCIAL DECKING, RAILING, LUMBER TIMBERS, AND CUSTOM MILLING



IPE (STOCK)

S4S E4E [NOMINAL SIZE]

2" x 4", 2" x 6", 2" x 8", 2" x 10", 2" x 12", 3" x 6", 3" x 8", 3" x 10", 3" x 12", 4" x 4", 4" x 6", 4" x 8", 4" x 10", 4" x 12", 6" x 6"

LENGTHS: Up to 20'



GARAPA (STOCK)

STOCK DIMENSIONS:

Kiln-Dried: 1" x 6", 5/4" x 6", 5/4" x 4", 2" x 4", 2" x 6", 2 x 8" | Air-Dried: 4" x 4"

SPECIAL ORDER:

Kiln-Dried: 1" x 4" to 2" x 12" | **Air-Dried:** 3 x 3 to 6" x 12"

LENGTHS: Up to 20' [ROUGH-SAWN FULL OR PROFILED NOMINAL]



CUMARU (STOCK)

STOCK DIMENSIONS:

Kiln-Dried: 5/4" x 6", 2" x 4", 2" x 6"

SPECIAL ORDER:

Kiln-Dried: 1" x 4" to 2" x 12" | **Air-Dried:** 3 x 3 to 6" x 12"

LENGTHS: Up to 20' [ROUGH-SAWN FULL OR PROFILED NOMINAL]



AZOBE (SPECIAL ORDER)

S4S E4E [ROUGH-SAWN FULL OR NOMINAL SIZE]

Any dimensions required up to 16" x 16".

LENGTHS: Up to 20'

Kebony

5/4" x 6", 5/4" x 8", 2" x 2", 2" x 4", 2" x 6"

CUSTOM ARCHITECTURAL MILLWORK AND PANELING



AVAILABLE SPECIES

All Species Tropical and Temperate

FSC® Certification [AVAILABLE FOR MOST SPECIES]

SUN SHADES



IPE AND KEBONY AVAILABLE WIDTHS:

1" x 6", 5/4" x 6", 5/4" x 8", 2" x 4", 2" x 6", 2" x 8"

IPE-ONLY AVAILABLE WIDTHS:

2" x 10", 2" x 12", 3" x 4", 3" x 6", 3" x 8", 2" x 10", 3" x 12", 4" x 4", 4" x 6", 4" x 8", 4" x 10", 4" x 12"

RAIN SCREEN SYSTEM, SIDING, CLADDING, AND SOFFIT



AVAILABLE SPECIES:

Ipe, Garapa, Red Balau, Cumaru, Tigerwood, Jatoba, Cedar – VG and Mixed Grain, Kebony, ThermoWood, Accoya

AVAILABLE WIDTHS:

1" x 4", 1" x 6"

INTERIOR PANELING AND CEILING SYSTEM



AVAILABLE SPECIES:

All Species Tropical and Temperate

FSC® Certification [AVAILABLE FOR MOST SPECIES]

AVAILABLE WIDTHS:

1" x 4", 1" x 6", 1" x 8"

CLADDING, PANELING, AND SOFFIT



AVAILABLE SPECIES:

All Species Tropical and Temperate

FSC® Certification [AVAILABLE FOR MOST SPECIES]

AVAILABLE WIDTHS:

1" x 4", 1" x 6", 1" x 8"

AVAILABLE PROFILES:

All WRC Style and Custom Profiles

PORCH FLOOR



IPE AND GARAPA AVAILABLE WIDTHS:

1" x 4" and 5/4" x 4" T&G

KEBONY AVAILABLE WIDTHS:

5/4" x 6" T&G

T&G SHIPLAP



Unique T&G Shiplap profile can be used for both covered porchesand uncovered decks, transitioning seemlessly from covered to uncovered without changing the look of your deck.

IPE AND GARAPA AVAILABLE PROFILE:

5⁄4" x 4" T&G

MOLDINGS



AVAILABLE SPECIES:

All Species Tropical and Temperate

MOLDING CAPABILITY:

Up to 6" x 12"

AVAILABLE PROFILES:

Standard and Custom Profiles


TRUCK & TRAILER DECKING



SHIPLAP


Angelim Pedra: 5/4" × 8" to 6/4" × 8"

CROSS TILES



Angelim Pedra: Up to 6" x 10" x 20'

OTHERS




HEAVY TIMBERS / POSTS BEAMS FENDERS SHEET PILING / CRANE MATS

Ipe: Up to $6" \times 12" \times 20'$ [INCLUDING 8" X 8" ROUGH OR DRESSED]

Cumaru: Up to $12" \times 12" \times 20'$











TROPICAL

CALL US 905.672.8000 (CDN)

855.344.4500 (US)

TropicalForestProducts.com

All wood supplied by Tropical Forest Products is either third-party verified "Legal" or FSC® Certified and U.S. Lacey Act Compliant under our LEGAL LUMBER™ "Due Care" Environmental Compliance Program. For additional product information and installation best practices visit: www.TropicalForestProducts.com.